

DESIGN CONCEPT - HYGGE

Hygge (hyoo . guh) is a Danish term for the pursuit of coziness and comfort. As a way to make the best of cold and dreary weather, people gather with loved ones, light candles, and prioritize self care in order to find joy in life's simple pleasures.

Hygge Hus will encourage its residents to embrace this mindset. As life progresses, people may find themselves stepping away from rushed lifestyle and beginning to prioritize people and activities they truly enjoy. By incorporating hygge inspired themes and weaving them with elements of the place attachment theory, Hygge Hus will provide opportunities for older adults to adjust to new physical abilities, relationships, and values through gathering with the communities, participating in wellness activities, an seeking moments of solitude.

PLACE ATTACHMENT THEORY

announcements

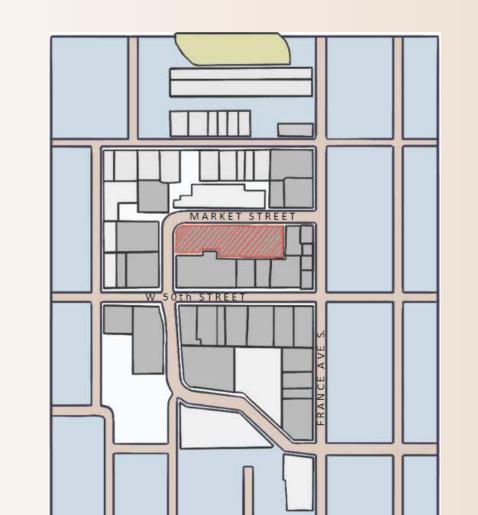
GROUND FLOOR PLAN

- Emotional connection between people and places • Ancestral connection to Scandinavia as there is a relatively high
- population of Swedish descendants in Minnesota • Encourage a sense of belonging and community within the
- facility's people and the built environment · Community engagement opportunities through classes, shows,
- sales, and performances Provide personalization opportunities throughout facility by using bulletin boards, chalk boards, art galleries, library, and
- Include a "front porch" for each floor to display achievements, resident information, weekly updates, and community

STAFF LOUNGE

SITE CONTEXT

- 5 story building with 1 level below grade for parking Located at 3937 Market Street in Edina, Minnesota. This plot is within the 50th & France neighborhood, which offers many amenities within close walking distance
- Grocery Store
- Banks Parks
- Public Transportation
- Childcare Shops



DESIGN GOALS IMPLEMENTATION

- The overall design remained cozy and to the human scale,
- keeping the feeling of the space comfortable and familiar Successfully incorporated a variety of elements that support place attachment as ways for residents to personalize their new
- home and establish neighborhood like connections Maintained a neutral yet warm and cozy material palette to
- reinforce the design concept Hygge • Use of lighting provides opportunities for low, soft lighting when
- Designed spaces to encourage residents to engage in the
- community and utilize the many amenity spaces • Provided access to natural elements such as sunlight, live foliage,

AMENITY SPACE MATERIALITY

natural materials and textures, and fresh air



- Traditional Style Trim Wood plank ceiling and wall applications, to be finished in
- selected stain or paint color
- Brass metal finishes Light, neutral wall coverings to add interest

LIGHT

LOTS OF NATURAL

VIEW UPON ENTRY

TO THE FACILITY.

ELEVATOR BANK

RECEPTION DESK OFFERING VARIETY

THROUGH WALL GRAPHICS, AND TV

LOWER CEILING

HEIGHT IN ATRIUM

DOUBLE SIDED

FIREPLACE

LOWER BACK

LOUNGE SEATING

GALLERY WALL TO REINFORCE PLACE

ATTACHMENT

THEORY

CONTRASTS AGAINST HIGH

CUSTOM

OF WORK SURFACES

COMPANY BRANDING PRESENT

SCREEN

HEIGHT

EASILY ACCESSIBLE

MEANT TO EMANATE AN URBAN CAFE WITH INDOOR/OUTDOO R SEATING

ACCESS TO PATIO

BENCH AT END OF VIEW WITH SHELVES TO HOLD BRANDED **BLANKETS**

> STURDY ARM **CHAIR SEATING**

> > WILDFLOWER PLANTER IN

RESIDENTIAL

WARM, EARTH

FULL SERVICE KITCHEN FOR

RESIDENTS TO RESERVE AND

HOST PARTIES

BILLIARDS TABLE, TV SCREEN, AND

BOOKSHELVES

ENTERTAINMENT

AND A HOME STYLE FEEL

PROVIDE

TONE COLORS OF

LIME WASH PAINT

NATIVE

CENTER

STYLE



"THE AVENUE"

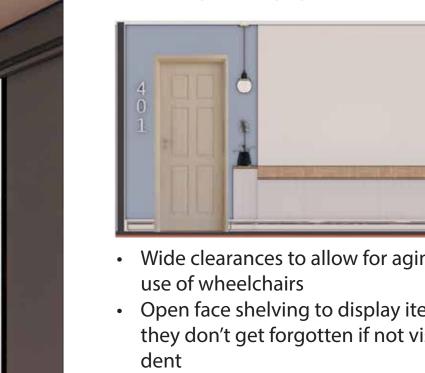


CONFERENCE SPACE MAIL ROOM FITNESS CENTER GROUP FITNESS CLASSROOM Δ SPACE FOR APPROX. SIX INDEPENDENT LIVING UNITS (~950 SQ.FT. EACH) RESTROOM THE ATRIUM **RECEPTION** DAYTIME LOUNGE & GALLERY WALL LOADING DOCK "THE AVENUE"

NOT IN SCOPE FULLY DESIGNED SPACES

MAIN DINING ROOM

FAMILY CLUBHOUSE



• Wide clearances to allow for aging in place and the

• Relatively neutral finishes as to provide a "blank

• Unique unit shape to give each unit individuality • Primarily drawer cabinetry in kitchen to aid in

RESIDENCE MATERIAL PALETTE

SUN ROOM SPACE FOR LOUNGING, CONVERSATION, AND VIEWING OUTSIDE FROM

THE 4TH FLOOR


DETACH FROM

THE PIANO

NEIGHBORS, OR PLAY

SUN ROOM

SECONDARY ELEV. LOBBY & ENTRANCE







 Open face shelving to display items stored away so they don't get forgotten if not visible to the resi-

slate" for residents to make it their own • Grab bars, accessible heights, handheld shower head, and bench in restroom to aid in accessibility

accessibility and ease of use



CAFE, DINING, AND LOUNGE

CAFE SUPPLIED BY LOCAL **BAKERY AND MAIN DINING KITCHEN WITH** DAILY SPECIALS

SEATING & LOUNGE SEPARATED BY DOUBLE SIDED FIREPLACE

SKYLIGHT OVERHEAD WITH LATTICE AND FAKE FOLIAGE TO BLOCK SOME **TECHNOLOGY AND PLAY DIRECT SUNLIGHT** GAMES, CONNECT WITH

